
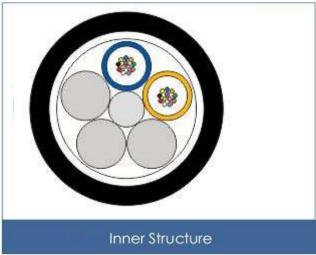


Single Jacket - Non-Armored Fiber cables

1. Introduction

The Non-armored Stranded Loose Tube Cable features FRP as the central member, ensuring the resistance to electromagnetic interference. The water-blocking material between a single polyethylene (PE) jacket and the loose tube is applied to keep the cable compact and watertight. It is suitable for aerial and duct installation, especially operating in electrical system or frequently lighting areas.





Features

- Low dispersion and attenuation
- PE sheath protects cable from ultraviolet radiation
- Small diameter, light weight, and friendly installation
- Excellent mechanical and temperature resistant performance
- High strength loose tube itself has good hydrolysis resistant performance
- Two parallel non-metal strength has an excellent anti- electromagnet ability

Application

- Low dispersion and attenuation
- Aerial & Duct application
- Outdoor distribution
- Long Haul Networking

•

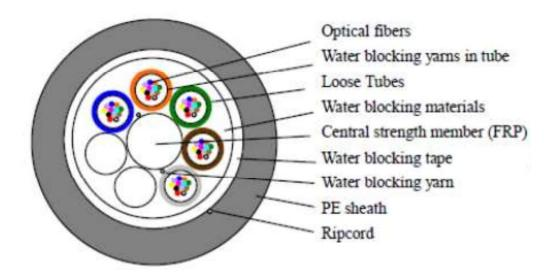


2. Fiber details

Optics Specifications for G652D single mode fiber			
Attenuation(dB/km)	@1310nm	≤0.34db/km	
	@1383nm (after hydrogen aging)	≤0.32db/km	
	@1550nm	≤0.22db/km	
	@1625nm	≤0.24db/km	
Dispersion	@1285nm~1340nm	-3.0~3.0ps/(nm*km)	
	@1550nm	≤18ps/(nm*km)	
	@1625nm	≤22ps/(nm*km)	
Zero-Dispersion wavelength		1300~1324nm	
Zero-Dispersion slope		≤0.092ps/(nm²*km)	
Mode field diameter @ 1310nm		9.2±0.4µm	
Mode field diameter @ 1550nm		10.4±0.8µm	
PMD	Max. value for fiber on the reel	0.2ps/km 1/2	
	Max. Designed value for link	0.08ps/km 1/2	
Cable cutoff wavelength, λ cc		≤1260nm	
Effective group index (Neff)@1310nm		1.4675	
Effective group index (Neff)@1550nm		1.468	
Macro-bend loss (Φ60mm,100 turns) @1550nm		≤0.05db	
	aracteristic(@1310nm&1550nm)	40.05 H	
Point discontinuity Attenuation uniformity		≤0.05db ≤0.05db/km	
Attenuation coefficient difference for bi-directional measure	≤0.05db/km		
Cladding diameter		125±1µm	
Cladding non-circularity		≤1%	
		≤0.4µm	
Core/cladding concentricity error		·	
Fiber diameter with coating (uncolored)		245±5µm	
Cladding/coating concentricity error		≤12.0µm	
Curl		≥4m	
Proof test		0.69GPa	
Coating strip force (typical value)		1.4N	
Dynamic stress corrosion susceptibility parameter (typical va	alue)	≥20	
Environmental characteristics(@1310nm&1550nm)			
Temperature induced attenuation (-60~+85°C)		≤0.5dB/km	
Dry heat induced attenuation(85±2°C,30days)		≤0.5dB/km	
Damp heat induced attenuation (85±2°C, RH85%,30days)		≤0.5dB/km	



3. Cable Structure



Technical Parameters:									
Cable Count	Out sheath Diameter	Weight	Minimum o Tensile S (N	trength	minimum (Crush (N/10		Minimum Rac (Mi	dius	Storage temperature
	(MM)	(KG)	short term	long term	short term	long term	short term	long term	(℃)
24 F	12.0+/-0.5	75	2700	800	1000	300	20D	10D	-40+60

COLOR IDENTIFICATION OF FIBER

The fibers shall be marked by a colored coating with 12 different colors according to EIA/TIA 598:





4. Test Requirement

The cable is in accordance with applicable standards. Routine tests for optical fiber

Mode field diameter	IEC 60793-1-45
Mode field Core/clad concentricity	IEC 60793-1-20
Cladding diameter	IEC 60793-1-20
Cladding non-circularity	IEC 60793-1-20
Attenuation coefficient	IEC 60793-1-40
Chromatic dispersion	IEC 60793-1-42
Cable cut-off wavelength	IEC 60793-1-44

Test for outdoor cable

4.1 Tension Loading Test

Test Standard	IEC 60794-1-2 E1
Sample length	No less than 50 meters
Load	Max. installation load
Duration time	1 hour
Test results	Additional attenuation: ≤0.05dB No damage to outer jacket and inner elements

4.2 Crush/Compression Test

Test Standard	IEC 60794-1-2 E3
Load	Crush load
Plate size	100mm length
Duration time	1 minute
Test number	1
Test results	Additional attenuation: ≤0.05dB No damage to outer jacket and inner elements



4.3 Impact Resistance Test

Test Standard	IEC 60794-1-2 E4
Impact energy	6.5J
Radius	13.6mm
Impact points	3
Impact number	2
Test result	Additional attenuation: ≤0.05dB

4.4 Repeated Bending Test

Test Standard	IEC 60794-1-2 E6
Bending radius	20 X diameter of cable
Cycles	25 cycles
Test result	Additional attenuation: ≤ 0.05dB No damage to outer jacket and inner elements

4.5 Torsion/Twist Test

Test Standard	IEC 60794-1-2 E7
Sample length	2m
Angles	±180 degree
cycles	10
Test result	Additional attenuation: ≤0.05dB No damage to outer jacket and inner elements

4.6 Bend Test

Test Standard	IEC 60794-1-2 E11B
Mandrel diameter	20 X diameter of cable
Turn number	4
Number of cycles	3
Temperature	20°C
Test result	No damage to outer jacket and inner elements



4.7 Temperature cycling Test

Test Standard	IEC 60794-1-2 F1
Temperature step	+20°C →-40°C →+85°C→+20°C
Time per each step	Transition from 0°C to -40°C:2hours; duration at -40 °C :8 hours; Transition from -40 °C to +85 °C :4hours; duration at +85 °C :8 hours; Transition from +85°C to 0°C:2hours
Cycles	5
Test result	Attenuation variation for reference value (the attenuation to be measured before test at +20±3°C) ≤ 0.05 dB/km

4.8 Water penetration Test

Test Standard	IEC 60794-1-2 F5
Height of water column	1m
Sample length	1m
Test time	1 hour
Test result	No water leakage from the opposite of the sample

4.9 Drip Test

Test Standard	IEC 60794-1-2 E14
Sample length	0.3m
Temperature	70 °C
Duration	24 hrs.
Test result	No filling compound shall drip from tubes



Packing and Marking

Packing

- Each single length of cable shall be reeled on Fumigated Wooden Drum
- Covered by plastic buffer sheet
- Sealed by strong wooden battens
- At least 1 m of inside end of cable will be reserved for testing.
- Drum length: Standard drum length is 3000 m ±2%;

Drum Markings

- manufacturer name;
- Manufacturing year and month
- Roll-direction arrow;
- Drum length;
- Gross/net weight;

